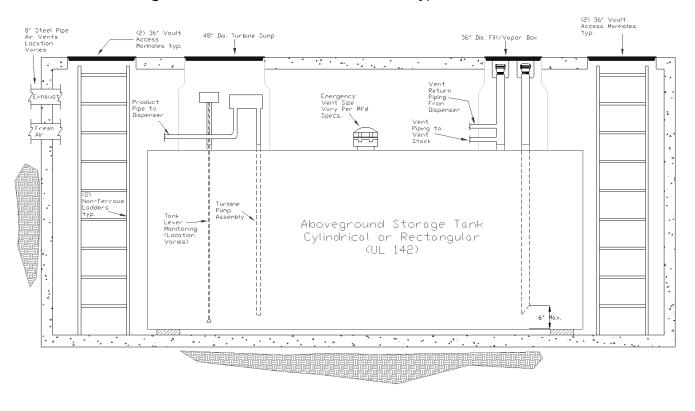
## Executive Orders VR-201-Z and VR-202-Z Assist Phase II EVR System

## Exhibit 13 VAULTED ABOVEGROUND STORAGE TANK CONFIGURATION (Optional)

This exhibit allows an alternate tank storage configuration for the Assist EVR system. A vaulted aboveground storage tank (AST) may be installed in substitute for a conventional underground storage tank (UST). The figures in this exhibit provide examples of typical vaulted AST configurations.

## **General Specifications**

- 1. Alternate typical vaulted AST configurations for the Assist Phase II EVR System are shown in Figures 13-1, 13-2, 13-3, and 13-4.
- 2. Unless otherwise specified in this Executive Order (EO), the vaulted AST configuration shall comply with the applicable performance standards and performance specifications in CP-201. The emergency vent shall be a certified vent listed in the Phase I EVR Executive Orders for ASTs and shall be installed, operated, maintained and meet any performance requirements specified in the applicable AST Executive Order.



## Figure 13-1: Front Sectional Views of Typical Vaulted AST

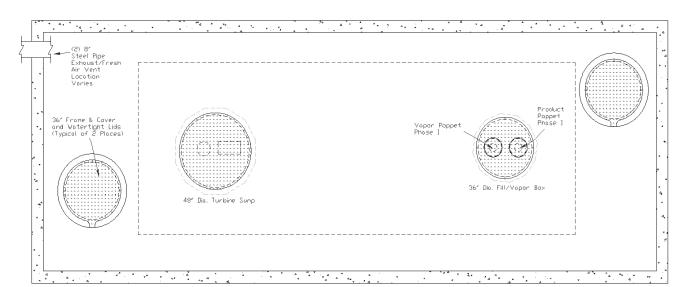
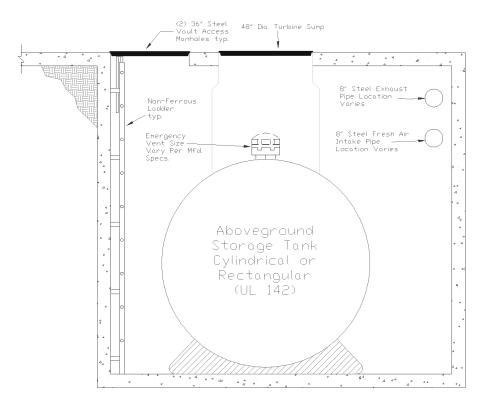




Figure 13-3: End Sectional View of Typical Vaulted AST



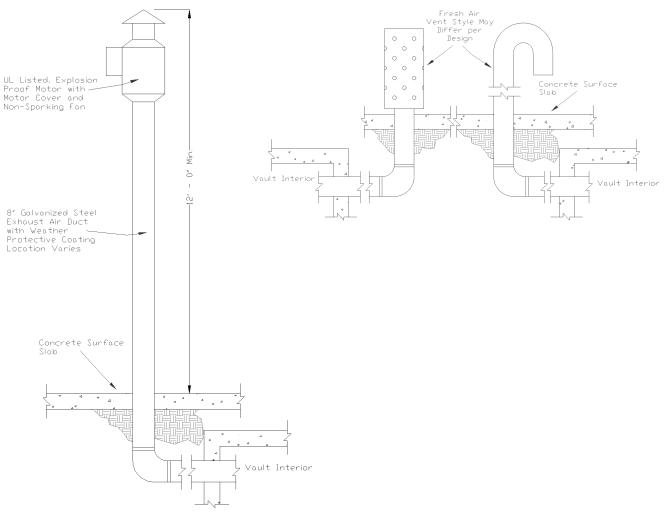


Figure 13-4: Sectional Views of Typical Vaulted AST (Ventilation)

Figure 13-4a: Typical Exhaust