# VST Level A Authorized Service Training

**Getting Started** 

November, 2019

## Go to the VST website

- www.vsthose.com
- Scroll to the bottom
- Click VST Education & Training



## Go to the VST website

Click "Level A Training Module"

### **Training Modules**

Level A EVR Hanging Hardware On-Line Training

Getting Started Instructions

Level A Training Module

VST Level B-C ECS Processor Live Classroom Training

· None scheduled at this time

### Sales Support

- · EVR Platinum Balance Hose Simulated Drive-Off
- · EVR Low Perm Vac Assist Hose Simulated Drive-Off
- EVR Vac Assist to Balance Conversion Tools
- · VST Patented Lip Seal Swivel

### The Voice Newsletter

- October, 2019 The VST Voice
- · The Voice Archive Editions
- The Voice Article Index

### User Assistance

G2 Nozzle Removal Technique

### **Training Videos**

#### **EVR Hanging Hardware**

- EVR Balance Hose Installation
- · EVR Balance Safety Breakaway Installation
- · EVR Balance Reattachable Safety Breakaway Repair
- EVR Vapor Assist Safety Breakaway Installation
- · EVR Nozzle Installation
- EVR G2 Nozzle Front End Replacement
- EVR G2 FEK Replacement on a Pre-G2 Nozzle
- EVR Hanging Hardware Functional Tests

#### ENVIRO-LOC<sup>™</sup> ECO Nozzle

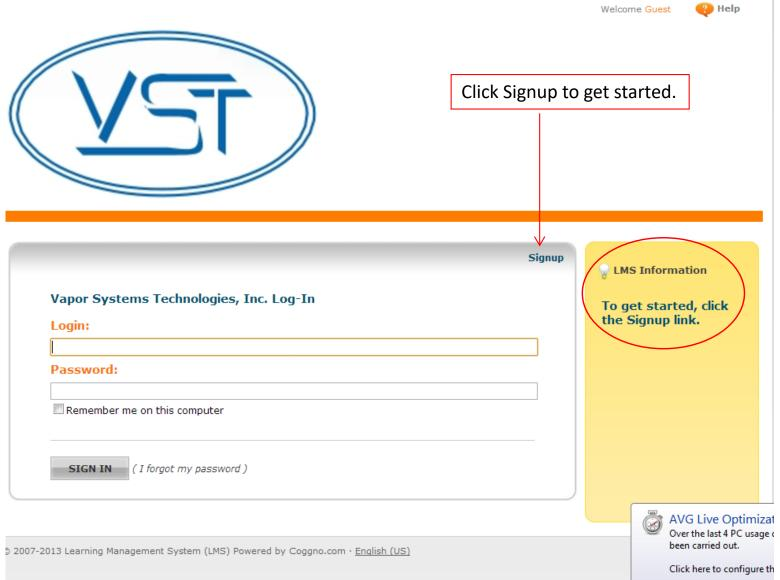
• ECO Nozzle Front End Replacement

### North America GREEN MACHINE™

Supporting Documents and Instructional Videos

# Sign Up

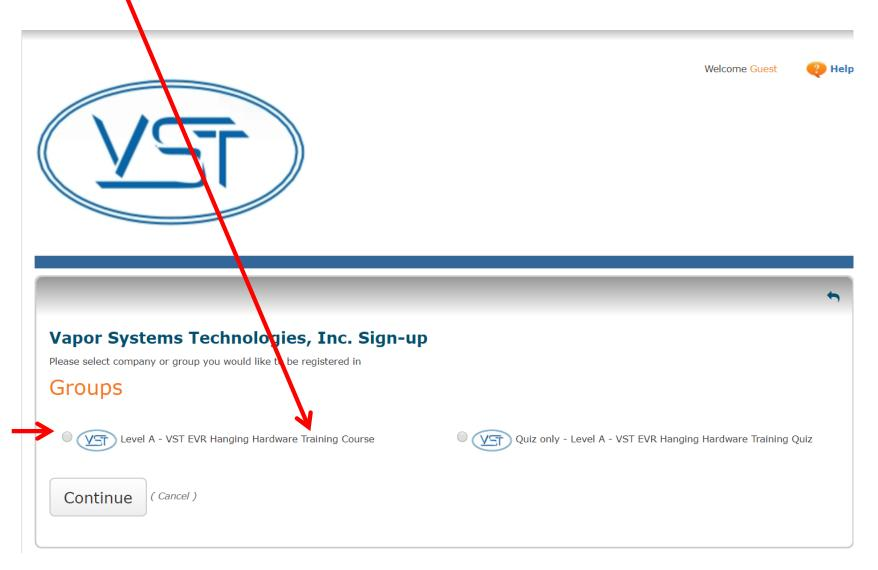




June, 2019

# Select the VST Group





June, 2019

# Create Login Credentials



Fill in the screens: Be sure to write down your Login and Password because you'll need them to login in just a few more screens.

- a) You will be sent a confirmation email that you are required to open to validate your mail address before you can take the training.
- b) In that confirmation email will be a link to the training.

	Last Name:
Required	
_ogin:	
ogin name must be 5 or more charac	cters long
Email:	
-mail address must be confirmed	
Password:	Confirm Password:




# Login to the Training

	Signu
Vapor Systems Technologies, Inc. Log-In	
Login:	
smclaughlin	
Password:	
Remember me on this computer	
SIGN IN ( I forgot my password )	
, and getting the same of the	

# Start the Training





**End** of "Getting Started" Instructions